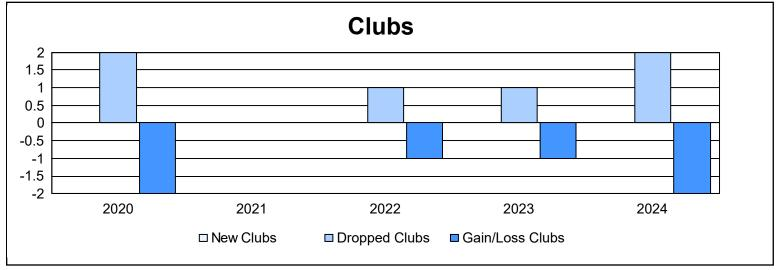
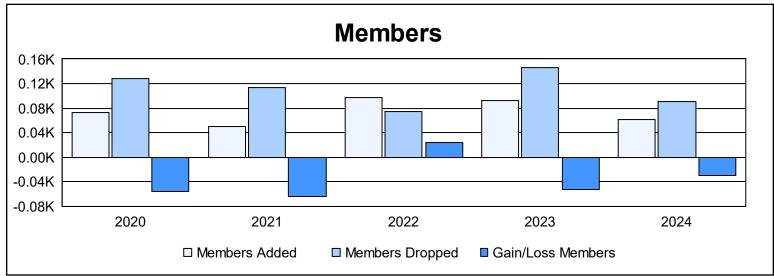
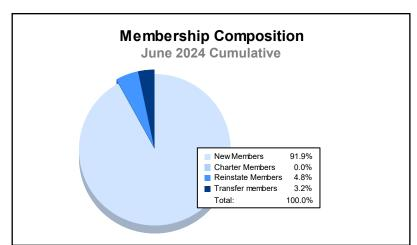
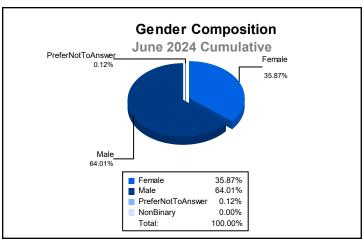
District 11 B2 As of June 2024 Cumulative

Year	New Clubs	Dropped Clubs	Gain/ Loss Clubs	New Members	Charter Members	Reinstate Members	Transfer Members	Total Member Added	Total Members Dropped	Gain/ Loss Members
2019-2020	0	2	-2	64	0	7	1	72	128	-56
2020-2021	0	0	0	49	0	0	1	50	114	-64
2021-2022	0	1	-1	93	0	3	2	98	74	24
2022-2023	0	1	-1	76	0	8	9	93	146	-53
2023-2024	0	2	-2	57	0	3	2	62	91	-29
Average	0	1	-1	68	0	4	3	75	111	-36









MBR0065 Page 2 of 2 9/11/2024 1:36:25PM